

Respondents line number (g9)

File: Child

Overview
















Type: Discrete Valid cases: 17010
Format: numeric Invalid: 24
Width: 8
Decimals: 0
Range: 1-30
Invalid: 98

Questions and instructions

LITERAL QUESTION

RESPONDENT'S LINE NO. :

CATEGORIES

Value	Category	Cases	
1	12438	 73.1%	
2	3673	 21.6%	
3	548	 3.2%	
4	141	 0.8%	
5	62	 0.4%	
6	30	 0.2%	
7	35	 0.2%	
8	24	 0.1%	
9	27	 0.2%	
10	11	 0.1%	
13	7	 0.0%	
16	3	 0.0%	
17	2	 0.0%	
23	2	 0.0%	
30	7	 0.0%	
98	Missing response	0	
Sysmiss	24		

Warning: these figures indicate the number of cases found in the data file. They cannot be interpreted as summary statistics of the population of interest.