

First Industry of Injury/Illness (bq83a)

File: Child

Overview

Type: Discrete Valid cases: 1014
Format: numeric Invalid: 16020
Width: 8
Decimals: 0
Range: 1-99
Invalid: -98, -99

Questions and instructions




















UNIVERSE

children 5-17

LITERAL QUESTION

For those who were injured at the work place (i.e. B8.1 = 4) what were the two major activities or industries in which you were injured/hurt or from which you suffered illness/injury?

CATEGORIES

Value	Category	Cases
1	742	 73.2%
2	2	 0.2%
3	5	 0.5%
5	42	 4.1%
10	2	 0.2%
14	4	 0.4%
15	24	 2.4%
17	1	 0.1%
18	5	 0.5%
19	3	 0.3%
20	19	 1.9%
24	1	 0.1%
28	1	 0.1%
33	2	 0.2%
34	1	 0.1%
45	1	 0.1%
50	5	 0.5%
51	2	 0.2%
53	65	 6.4%

55	16	1.6%
60	2	0.2%
61	40	3.9%
62	2	0.2%
63	1	0.1%
64	4	0.4%
75	3	0.3%
80	1	0.1%
92	1	0.1%
93	3	0.3%
94	7	0.7%
99	7	0.7%
-99	Not Applicable	15983
-98	Missing Response	37

Warning: these figures indicate the number of cases found in the data file. They cannot be interpreted as summary statistics of the population of interest.