

Relationship to head (rel)

File: Household

Overview

Type: Discrete Valid cases: 47950

Format: numeric Invalid: 0

Width: 8

Decimals: 0

Range: 1-8

Questions and instructions









UNIVERSE

All household members

LITERAL QUESTION

What is (NAME's) relationship to head of household?

CATEGORIES

Value	Category	Cases	
1	Head	9888	 20.6%
2	Spouse (husband/wife)	6529	 13.6%
3	child	23813	 49.7%
4	brother/sister	816	 1.7%
5	grandchild	3373	 7.0%
6	son/daughter -in-law	211	 0.4%
7	other relative	2808	 5.9%
8	non-relative	512	 1.1%

Warning: these figures indicate the number of cases found in the data file. They cannot be interpreted as summary statistics of the population of interest.