

Marital status (pq7)

File: Household

Overview

Type: Discrete Valid cases: 31507
Format: numeric Invalid: 16443
Width: 8
Decimals: 0
Range: 1-6
Invalid: 98, 99

Questions and instructions







UNIVERSE

All household members 12 years and older

LITERAL QUESTION

If (NAME) IS 12 YEARS OR OLDER: What is (NAME's) current marital status?

CATEGORIES

Value	Category	Cases	
1	Married	14085	 44.7%
2	Informal/living together	1495	 4.7%
3	Seperated	323	 1.0%
4	Divorced	1005	 3.2%
5	Widowed	1368	 4.3%
6	Never married	13231	 42.0%
98	no response	90	
99	not applicable	16353	

Warning: these figures indicate the number of cases found in the data file. They cannot be interpreted as summary statistics of the population of interest.