

H07b Number of sleeping rooms (Sleeping)

File: Housing

Overview










Type: Continuous Valid cases: 37027
Format: numeric Invalid: 1839
Width: 1 Minimum: 1
Decimals: 0 Maximum: 9

Questions and instructions

LITERAL QUESTION

H07b SLEEPING ROOMS: How many of the rooms in HO7a are designed primarily for sleeping?

CATEGORIES

Value	Category	Cases	
1	One room	18515	 50.0%
2	Two rooms	7904	 21.3%
3	Three rooms	4182	 11.3%
4	Four rooms	2390	 6.5%
5	Five rooms	1411	 3.8%
6	Six rooms	894	 2.4%
7	Seven rooms	509	 1.4%
8	Eight rooms	368	 1.0%
9	Nine or more rooms	854	 2.3%

Warning: these figures indicate the number of cases found in the data file. They cannot be interpreted as summary statistics of the population of interest.