











REGION (region)

File: Y10C-nonfarm revenue

Overview

Type: Continuous Valid cases: 2599 (2661)
Format: numeric Invalid: 0 (0)
Width: 8 Minimum: 1
Decimals: 0 Maximum: 10
Range: 1-10

CATEGORIES

Value	Category	Cases	Weighted	
1	Western	336	341	 12.8%
2	Central	331	338	 12.7%
3	Greater Accra	284	282	 10.6%
4	Eastern	357	367	 13.8%
5	Volta	327	342	 12.8%
6	Ashanti	337	342	 12.9%
7	Brong Ahafo	289	296	 11.1%
8	Northern	132	143	 5.4%
9	Upper West	59	65	 2.5%
10	Upper East	147	144	 5.4%

Warning: these figures indicate the number of cases found in the data file. They cannot be interpreted as summary statistics of the population of interest.