

# REGION (region)











File: Y14B-miscellaneous income

## Overview

---

Type: Continuous Valid cases: 3829 (3890.9)  
Format: numeric Invalid: 0 (0)  
Width: 8 Minimum: 1  
Decimals: 0 Maximum: 10  
Range: 1-10

### CATEGORIES

Value	Category	Cases	Weighted	
1	Western	477	487	 12.5%
2	Central	480	493	 12.7%
3	Greater Accra	585	576	 14.8%
4	Eastern	454	461	 11.9%
5	Volta	487	505	 13.0%
6	Ashanti	638	651	 16.7%
7	Brong Ahafo	385	398	 10.2%
8	Northern	96	99	 2.5%
9	Upper West	35	38	 1.0%
10	Upper East	192	184	 4.7%

Warning: these figures indicate the number of cases found in the data file. They cannot be interpreted as summary statistics of the population of interest.