













15BQ7A: MONTH LOAN TAKEN (moloan)

File: Y15B-loans contracted

Overview

Type: Continuous Valid cases: 2170
Format: numeric Invalid: 2
Width: 8 Minimum: 1
Decimals: 0 Maximum: 12
Range: 1-12

CATEGORIES

Value	Category	Cases	
1	January	219	 10.1%
2	February	222	 10.2%
3	March	213	 9.8%
4	April	237	 10.9%
5	May	175	 8.1%
6	June	187	 8.6%
7	July	163	 7.5%
8	August	162	 7.5%
9	September	118	 5.4%
10	October	145	 6.7%
11	November	130	 6.0%
12	December	199	 9.2%

Warning: these figures indicate the number of cases found in the data file. They cannot be interpreted as summary statistics of the population of interest.