













15BQ15A: MONTH LOAN FINISHES (moloant)

File: Y15B-loans contracted

Overview

Type: Continuous Valid cases: 2153
Format: numeric Invalid: 19
Width: 8 Minimum: 0
Decimals: 0 Maximum: 12
Range: 0-12

CATEGORIES

Value	Category	Cases	
1	January	89	 6.6%
2	February	97	 7.2%
3	March	93	 6.9%
4	April	135	 10.0%
5	May	131	 9.7%
6	June	117	 8.6%
7	July	77	 5.7%
8	August	108	 8.0%
9	September	86	 6.4%
10	October	83	 6.1%
11	November	132	 9.7%
12	December	206	 15.2%

Warning: these figures indicate the number of cases found in the data file. They cannot be interpreted as summary statistics of the population of interest.