











REGION (region)

File: Y15B-loans contracted

Overview

Type: Continuous Valid cases: 2172 (2205)
Format: numeric Invalid: 0 (0)
Width: 8 Minimum: 1
Decimals: 0 Maximum: 10
Range: 1-10

CATEGORIES

Value	Category	Cases	Weighted	
1	Western	282	285	 12.9%
2	Central	196	200	 9.1%
3	Greater Accra	324	315	 14.3%
4	Eastern	395	403	 18.3%
5	Volta	246	255	 11.6%
6	Ashanti	358	368	 16.7%
7	Brong Ahafo	258	267	 12.1%
8	Northern	27	28	 1.3%
9	Upper West	10	11	 0.5%
10	Upper East	76	73	 3.3%

Warning: these figures indicate the number of cases found in the data file. They cannot be interpreted as summary statistics of the population of interest.