







S5Q4C: HOW HARVESTED CROP IS SOLD? - CROP 3 (sold3)

File: COMM-community

Overview

Type: Continuous Valid cases: 81
Format: numeric Invalid: 5
Width: 8 Minimum: 1
Decimals: 0 Maximum: 6
Range: 1-6

CATEGORIES

Value	Category	Cases	
1	At the local market	15	 18.5%
2	At market of another place	37	 45.7%
3	To private transporters	26	 32.1%
4	To public agencies	0	 0.0%
5	To a cooperative	1	 1.2%
6	Other	2	 2.5%

Warning: these figures indicate the number of cases found in the data file. They cannot be interpreted as summary statistics of the population of interest.