













00aq2b: month of interview-round1 (mo1)

File: Y00A-survey information

Overview

Type: Discrete Valid cases: 3194
Format: numeric Invalid: 0
Width: 8 Minimum: 1
Decimals: 0 Maximum: 12
Range: 1-12

CATEGORIES

Value	Category	Cases	
1	January	318	 10.0%
2	February	316	 9.9%
3	March	319	 10.0%
4	April	315	 9.9%
5	May	322	 10.1%
6	June	7	 0.2%
7	July	306	 9.6%
8	August	331	 10.4%
9	September	2	 0.1%
10	October	364	 11.4%
11	November	391	 12.2%
12	December	203	 6.4%

Warning: these figures indicate the number of cases found in the data file. They cannot be interpreted as summary statistics of the population of interest.