

# 08Q3: MATERIAL OF WALLS (walls)




File: Y08-characteristics of housing

## Overview

---

Type: Continuous Valid cases: 3189 (3263.4)  
Format: numeric Invalid: 1 (1.1)  
Width: 8 Minimum: 1  
Decimals: 0 Maximum: 8  
Range: 1-8

### CATEGORIES

Value	Category	Cases	Weighted	
1	Mud brick	794	838	 25.7%
2	Adobe/mud	1379	1406	 43.1%
3	Bamboo/tree branches	15	14	0.4%
4	Galvanised iron	20	21	0.6%
5	Wooden planks	35	35	1.1%
6	Stone/brick	42	42	1.3%
7	Cement	895	898	 27.5%
8	Other (Specify.....)	9	9	0.3%

Warning: these figures indicate the number of cases found in the data file. They cannot be interpreted as summary statistics of the population of interest.