













00aq16b: month of data entry-round 1 (mo3)

File: Y00A-survey information

Overview

Type: Discrete Valid cases: 3194
Format: numeric Invalid: 0
Width: 8 Minimum: 1
Decimals: 0 Maximum: 12
Range: 1-12

CATEGORIES

Value	Category	Cases	
1	January	315	 9.9%
2	February	284	 8.9%
3	March	350	 11.0%
4	April	199	 6.2%
5	May	423	 13.2%
6	June	26	 0.8%
7	July	276	 8.6%
8	August	359	 11.2%
9	September	6	 0.2%
10	October	320	 10.0%
11	November	318	 10.0%
12	December	318	 10.0%

Warning: these figures indicate the number of cases found in the data file. They cannot be interpreted as summary statistics of the population of interest.