













00aq21b: month of interview-round 2 (mo2)

File: Y00A-survey information

Overview

Type: Discrete Valid cases: 3188
Format: numeric Invalid: 6
Width: 8 Minimum: 1
Decimals: 0 Maximum: 12
Range: 1-12

CATEGORIES

Value	Category	Cases	
1	January	265	 8.3%
2	February	157	 4.9%
3	March	392	 12.3%
4	April	177	 5.6%
5	May	387	 12.1%
6	June	214	 6.7%
7	July	158	 5.0%
8	August	460	 14.4%
9	September	21	 0.7%
10	October	316	 9.9%
11	November	327	 10.3%
12	December	314	 9.8%
Sysmiss	6		

Warning: these figures indicate the number of cases found in the data file. They cannot be interpreted as summary statistics of the population of interest.