












09CQ2: TREE CROP CODE (croptr)

File: Y09C-tree crop

Overview

Type: Continuous Valid cases: 4729
Format: numeric Invalid: 2
Width: 8 Minimum: 1
Decimals: 0 Maximum: 11
Range: 1-11

CATEGORIES

Value	Category	Cases	
1	Cocoa	630	 13.3%
2	Coffee	18	 0.4%
3	Rubber	0	 0.0%
4	Coconut	187	 4.0%
5	Oil palm	843	 17.8%
6	Plantain	1379	 29.2%
7	Bananas	593	 12.5%
8	Oranges	402	 8.5%
9	Other fruit trees	334	 7.1%
10	Wood	73	 1.5%
11	Cola nut	270	 5.7%

Warning: these figures indicate the number of cases found in the data file. They cannot be interpreted as summary statistics of the population of interest.