

# REGION (region)



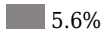







File: Y09D2A-farm inputs-insecticides

## Overview

---

Type: Continuous Valid cases: 513 (525.2)  
Format: numeric Invalid: 0 (0)  
Width: 8 Minimum: 1  
Decimals: 0 Maximum: 10  
Range: 1-10

### CATEGORIES

Value	Category	Cases	Weighted	
1	Western	47	48	 9.1%
2	Central	40	43	 8.2%
3	Greater Accra	28	29	 5.6%
4	Eastern	75	76	 14.5%
5	Volta	24	25	 4.8%
6	Ashanti	147	151	 28.8%
7	Brong Ahafo	126	127	 24.2%
8	Northern	23	22	 4.3%
9	Upper West	0	0	 0.0%
10	Upper East	3	3	 0.5%

Warning: these figures indicate the number of cases found in the data file. They cannot be interpreted as summary statistics of the population of interest.