






















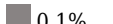





09D4AQ48A: CROP CODE-SHARECRP (shcrcode)

File: Y09D4A- farm inputs-hh sharecrop

Overview

Type: Continuous Valid cases: 785
Format: numeric Invalid: 2
Width: 8 Minimum: 1
Decimals: 0 Maximum: 32
Range: 1-32

CATEGORIES

Value	Category	Cases	
1	Cocoa	117	 14.9%
2	Coffee	0	 0.0%
3	Rubber	0	 0.0%
4	Coconut palm	6	 0.8%
5	Oil palm	30	 3.8%
6	Plantains	63	 8.0%
7	Bananas	2	 0.3%
8	Oranges	8	 1.0%
9	Other fruit trees	2	 0.3%
10	Wood (Timber)	0	 0.0%
11	Cola nut	4	 0.5%
12	Kenef	0	 0.0%
13	Cotton	0	 0.0%
14	Ground nut/peanut	2	 0.3%
15	Tobacco	0	 0.0%
16	Pineapple	0	 0.0%
17	Sugar cane	2	 0.3%
18	Cassava	212	 27.0%
19	Yam	15	 1.9%
20	Cocoyam	60	 7.6%
21	Sweet potato/Potato	0	 0.0%
22	Maize	197	 25.1%
23	Rice	11	 1.4%
24	Sorghum/Millet/Guinea corn	1	 0.1%
25	Tomato	29	 3.7%
26	Okro	3	 0.4%
27	Garden egg/plant	4	 0.5%

28	Beans and peas	4	0.5%
29	Pepper	12	1.5%
30	Leafy vegetables	0	0.0%
31	Other vegetables	0	0.0%
32	Other crops	1	0.1%

Warning: these figures indicate the number of cases found in the data file. They cannot be interpreted as summary statistics of the population of interest.