

# Status of Household feelings/contentment (j1)

File: Household data - CWIQ 2003

## Overview

---

Type: Continuous Valid cases: 48991 (4091432.5)  
Format: numeric Invalid: 12 (1045.5)  
Width: 1 Minimum: 1  
Decimals: 0 Maximum: 4  
Range: 1-4

## Questions and instructions

---

### UNIVERSE

All household included in the survey.





### LITERAL QUESTION

Taking all things together, would you say your household is?

### SOURCE OF INFORMATION

Head of household or Household member

### CATEGORIES

Value	Category	Cases	Weighted	
1	Very happy	7111	622925	 15.2%
2	Quite happy	22071	1826536	 44.6%
3	Not very happy	15240	1257078	 30.7%
4	Not at all happy	4569	384893	 9.4%

Warning: these figures indicate the number of cases found in the data file. They cannot be interpreted as summary statistics of the population of interest.