

Educational level during previous school year (hv126)

File: PERSON

Overview






Type: Continuous Valid cases: 26529 (25367216933)
Format: numeric Invalid: 72 (72503808)
Width: 1 Minimum: 0
Decimals: 0 Mean: 0.3 (0.3)
Range: 0-8 Standard deviation: 0.6 (0.6)
Invalid: 9

Questions and instructions

LITERAL QUESTION

Educational level during previous school year

CATEGORIES

Value	Category	Cases	Weighted	
0	No education, preschool	20759	1.9573982564e+10	 77.2%
1	Primary	4236	4.196272504e+09	 16.5%
2	Secondary	1470	1538094860	 6.1%
3	Higher	64	58867005	 0.2%
8	DK	0	0	 0.0%
9	9	72	72503808	

Warning: these figures indicate the number of cases found in the data file. They cannot be interpreted as summary statistics of the population of interest.