








School attendance status (hv129)

File: PERSON

Overview

Type: Continuous Valid cases: 12065 (11590731971)
Format: numeric Invalid: 14536 (13848988770)
Width: 1 Minimum: 0
Decimals: 0 Maximum: 5
Range: 0-8 Mean: 1.9 (2)
Invalid: 9 Standard deviation: 1.7 (1.7)

CATEGORIES

Value	Category	Cases	Weighted	
0	Never attended	3659	3.151153169e+09	 27.2%
1	Entered school	651	605853685	 5.2%
2	Advanced	5381	5.429063814e+09	 46.8%
3	Repeating	154	120008584	 1.0%
4	Dropout	231	240187105	 2.1%
5	Left school 2+ years ago	1989	2044465614	 17.6%
8	DK	0	0	 0.0%
9	9	140	129414560	

Warning: these figures indicate the number of cases found in the data file. They cannot be interpreted as summary statistics of the population of interest.

Imputation and Derivation

IMPUTATION

School attendance status