






Educational level from individual qst (sheduc)

File: PERSON

Overview

Type: Continuous Valid cases: 13947 (14321395569)
Format: numeric Invalid: 12654 (11118325172)
Width: 1 Minimum: 1
Decimals: 0 Maximum: 8
Range: 1-8 Mean: 1.7 (1.7)
Invalid: 9 Standard deviation: 0.8 (0.8)

CATEGORIES

Value	Category	Cases	Weighted	
1	Primary	6624	6.464488922e+09	 45.1%
2	Middle/JSS	5231	5.686680839e+09	 39.7%
3	Secondary/SSS	1512	1598818541	 11.2%
4	Higher	575	566311624	 4.0%
8	DK	5	5095643	 0.0%
9	9	12	11353121	

Warning: these figures indicate the number of cases found in the data file. They cannot be interpreted as summary statistics of the population of interest.

Imputation and Derivation

IMPUTATION

Educational level from individual qst